# Assembly Instruction Left Side Reclining Love Seat With Center Console ITEM NO.: SH3212BRW/GRY-2LCN

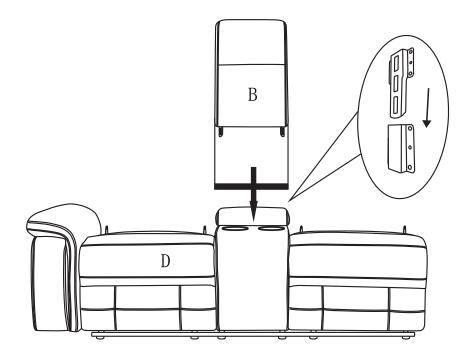
NOTE: Do not use power tools for assembly. Power tools increase the risk of over tightening which leads to splitting or cracking the wood.

#### COMPONENT LIST (LSFLOVE SEAT)

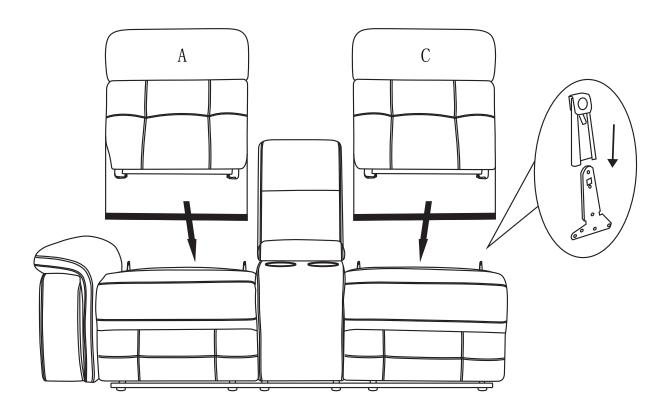
NO.	DRAWING	QTY	DESCRIPTION
A		1 PC	LSF BACK REST
В		1 PC	CONSOLE BACK
C		1 PC	RSF BACK REST
D		1 PC	SEAT
E		1 PC	EAR WING

# STEP#1

the console backrest was stored under the its frame, please take out for assembly.

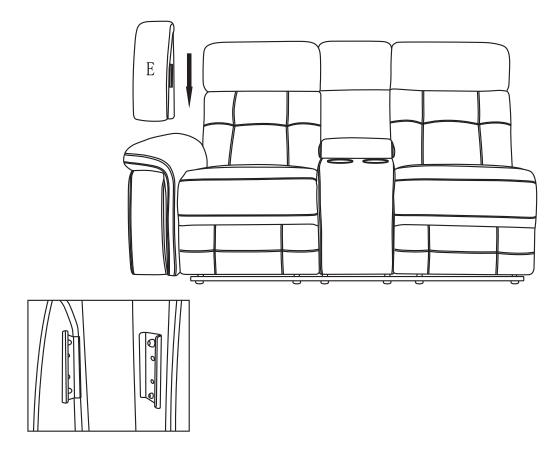


### STEP#2

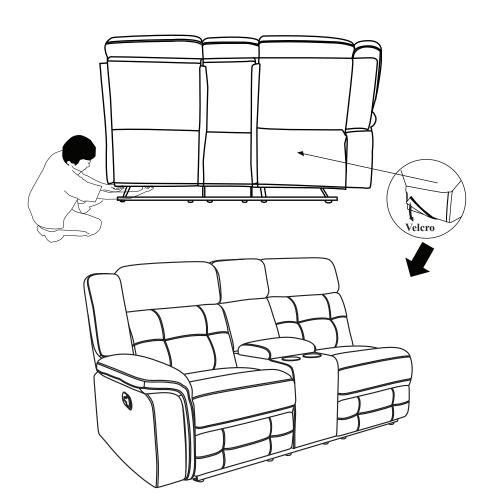


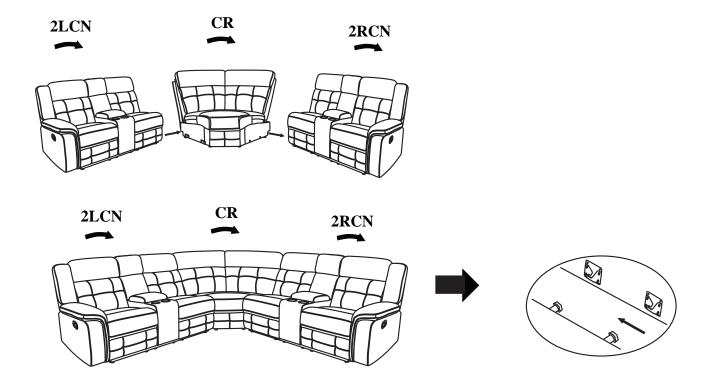
# STEP#3

the ear wing was stored under the arm frame, please take out for assembly.



## STEP#4





#### **CARE INSTRUCTION FOR POLYESTER:**

In order to maintain the original appearance of your polyester furniture, please follow below simple care procedure:

- Avoid exposing furniture directly to sunlight or heating and air conditioning outlets. Exposure to sunlight or heating and air conditioning outlets will fade/damage polyester.
- Wipe gently with a damp soft cloth to remove dust, dirt and any grime build up.