Assembly Instruction

POWER RECLINER ARMLESS ITEM NO.: SH8899-AR

NOTE: Do not use power tools for assembly. Power tools increase the risk of over tightening which leads to splitting or cracking the wood.

COMPONENT LIST (CHAIR)

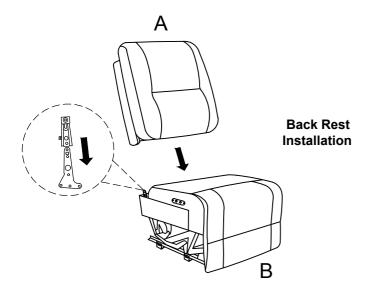
| NO. | DRAWING | QTY | DESCRIPTION |
|-----|---------|------|-----------------|
| A | | 1 PC | BACK REST |
| В | | 1 PC | SEAT WITH POWER |

HARDWARE LIST

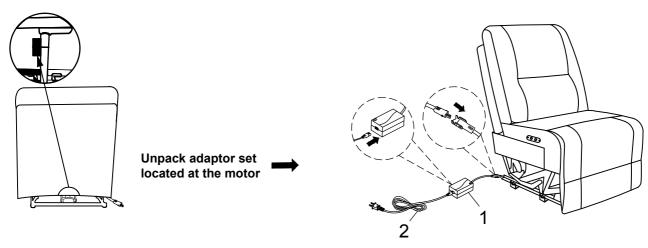
| NO. | DRAWING | QTY | DESCRIPTION |
|-----|---------|------|-------------------|
| 1 | | 1 PC | ADAPTOR |
| 2 | | 1 PC | PLUG WITH WIRE |

STEP#1

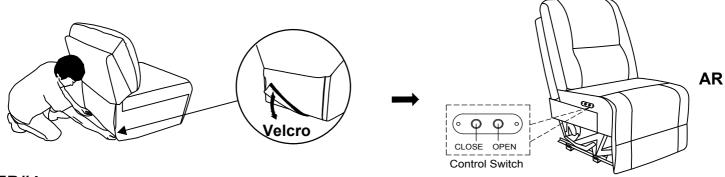
Align the female brackets at the back rest onto the male brackets at the seat, insert back rest to the seat then push to the end and make sure it is fixed in position securely.



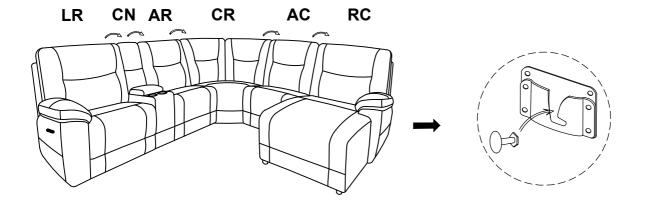
STEP#2



STEP#3



STEP#4



CARE INSTRUCTION FOR FABRIC:

In order to maintain the original appearance of your fabric furniture, please follow below simple care procedure:

- Avoid exposing furniture directly to sunlight or heating and air conditioning outlets. Exposure to sunlight or heating and air conditioning outlets will fade/damage fabric.
- Wipe gently with a damp soft cloth to remove dust, dirt and any grime build up.
- Wipe fabric with professional cleanser.
- Disconnect the eletrical plug from the wall outlet before cleaning, moving, servicing or when not in use for an extended period of time.
- Plug directly into a wall outlet. Do not use an extension cord or adaptor.
- Check the condition of the power transfomers, electrical cords, plugs and connectors monthly. Keeps the power
 adaptor and electrical cords away from heat sources. Never operate the unit with a damaged power adaptor,
 electrical cord, plug or connector.
- Before moving the product, please disconnect the electrical plug from the wall outlet and secure the mechanism to prevent unexpected opening or movement. Never move the product by the mechanism, legrest, handle, or reclining back.
- Do not attempt to disassemble or service the adaptor or motor. No serviceable parts are inside.
- Do not allow electrical cord to be pinched between moving parts or between the frame and the floor. Do not place cord under carpet or in location where it could become worn.
- Unplug the power cord immediately if you detect strange odors or fumes coming from the chair.