

Assembly Instruction

ITEM NO.: 9634DGY-2
DOUBLE RECLINING LOVE SEAT WITH
CENTER CONSOLE

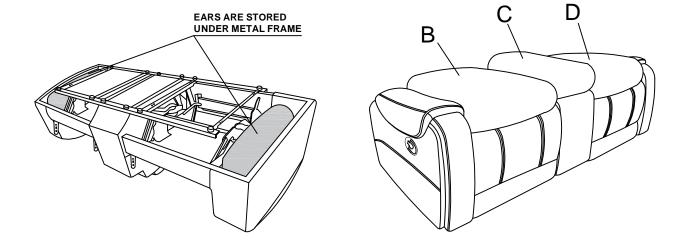


Note: Do not use power tools for assembly. Power tools increase the risk of over tightening which lead to spliting or cracking the wood.

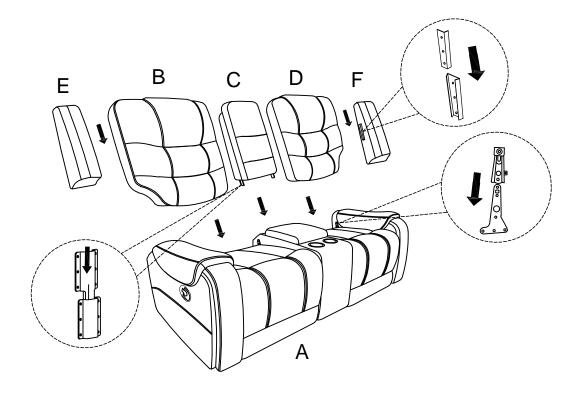
Component list

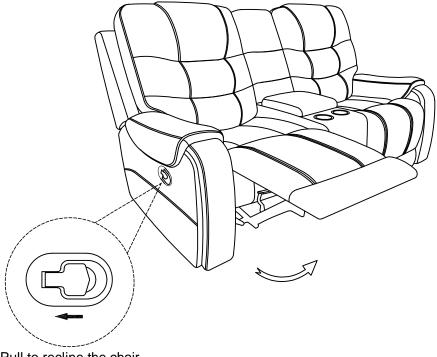
| No | Drawing | Qty | Description |
|----|---------|-----|-------------------|
| A | | 1 | SEAT |
| В | | 1 | LSF BACK REST |
| С | | 1 | CONSOLE BACK REST |
| D | | 1 | RSF BACK REST |
| E | | 1 | LSF EAR |
| F | | 1 | RSF EAR |

Step #1



Step #2





Pull to recline the chair

Care Instruction for Polished Microfiber Furniture

In order to maintain the original appearance of your Polished Microfiber Fabric Furniture, please follow below simple care procedures:

- Avoid exposing furniture directly to sunlight or heating and air conditioning outlets. Sunlight and or exposure to heating and air conditioning outlets will fade/damage Polished Microfiber.
- Vacuum or wipe with a soft cloth to remove dust.
- · Hardware may loosen over time. Periodically check to make sure all connection are tight, Re-tighten if necessary.



For items use on wooden floor, hard surfaces or carpets, it is recommended to Install protective pads under all legs and supports to avoid/prevent from damages/scratches and discoloration.