

Assembly Instruction

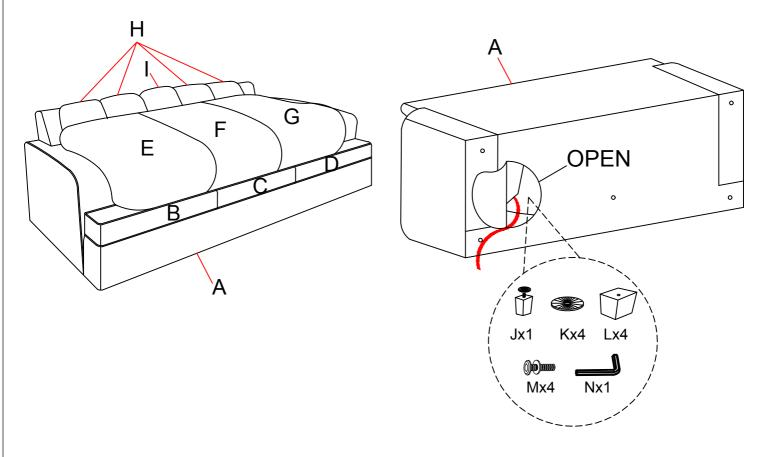
ITEM No.: 9558LG-3
Sofa (With 4 Pillows (2 light gray, 2 white) & 1 white Lumbar Pillow)

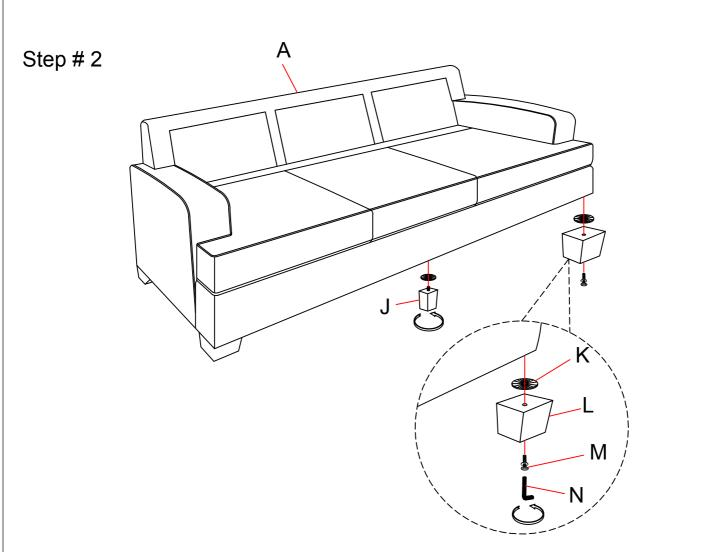
Note: Do not use power tools for assembly. Power tools increase the risk of over tightening which lead to spliting or cracking the wood.

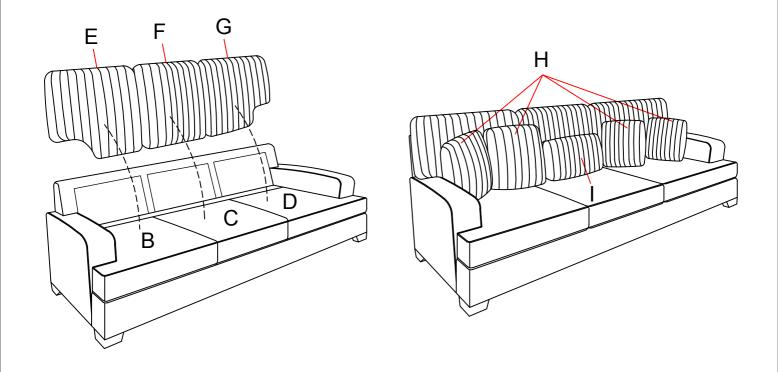
Component list

No	Drawing	Qty	Description
Α		1	SEAT
В		1	LSF SEAT CUSHION
С		1	MIDDLE SEAT CUSHION
D		1	RSF SEAT CUSHION
E		1	LSF BACK CUSHION
F		1	MIDDLE BACK CUSHION
G		1	RSF BACK CUSHION
Н		4	PILLOW,2 light gray & 2 white (18"x18")
I		1	LUMBAR PILLOW (24"x11")
J		1	MIDDLE LEG (50*50*70H)
K		4	PLASTIC GASKET (φ10φ45)
L		4	WOONDEN LEG (135*135*73H)
М		4	BOLT (5/16" *70MM)
N		1	ALLEN WRENCH (M5*50*100MM)

Step # 1







Care Instruction for Corduroy and Textured Microfiber Furniture:

In order to maintain the original appearance of your Corduroy and Textured Microfiber, please follow below simple care procedures:

- Avoid exposing furniture directly to sunlight or heating and air conditioning outlets. Sunlight and or exposure to heating and air conditioning outlets will fade/damage Corduroy and Textured Microfiber.
- Vacuum or wipe with a soft cloth to remove dust.
- Hardware may loosen over time. Periodically check to make sure all connection are tight, Re-tighten if necessary.



For items use on wooden floor, hard surfaces or carpets, it is recommended to Install protective pads under all legs and supports to avoid/prevent from damages/scratches and discoloration.