

ASSEMBLY INSTRUCTION

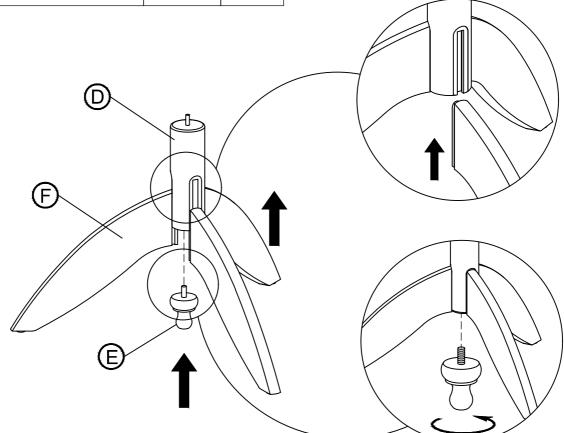
ITEM NO :4639DBR/NTL COAT RACK

Thank you for purchasing this quality product. Be sure to check all packing material carefully for small parts that may have come loose inside the carton during shipment

Please note that the maximum weight load for each hook is 5kgs, and the total weight load cannot exceed 15kgs.

PART LISTS

NO.	Description	Sketch	Q'ty
А	TOP POST	ر م	1PC
В	MIDDLE POST-1		1PC
С	MIDDLE POST-2		1PC
D	BOTTOM POST	ß	1PC
Е	ВОТТОМ САР	Ð	1PC
F	LEG	\mathcal{O}	3PCS
G	HOOK WITH BOLT (125MM)		9PCS
Н	НООК (125ММ)	C	2PCS





It is recommended to install protective pads under all legs and supports to avoid damage or scratches when placing finiture on a wood floor or other hard surface, and to limit indentation and prevent discoloration if placing on carpet.

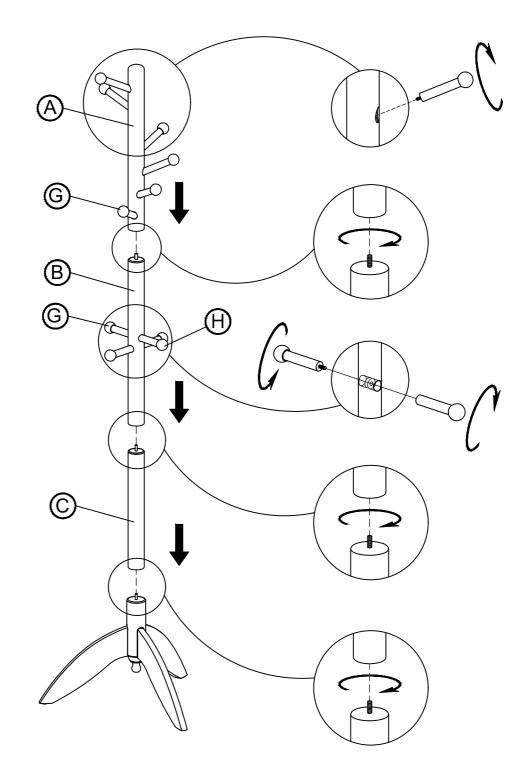


ASSEMBLY INSTRUCTION

ITEM NO : 4639

9 COAT RACK

Thank you for purchasing this quality product. Be sure to check all packing material carefully for small parts that may have come loose inside the carton during shipment





It is recommended to install protective pads under all legs and supports to avoid damage or scratches when placing finiture on a wood floor or other hard surface, and to limit indentation and prevent discoloration if placing on carpet.

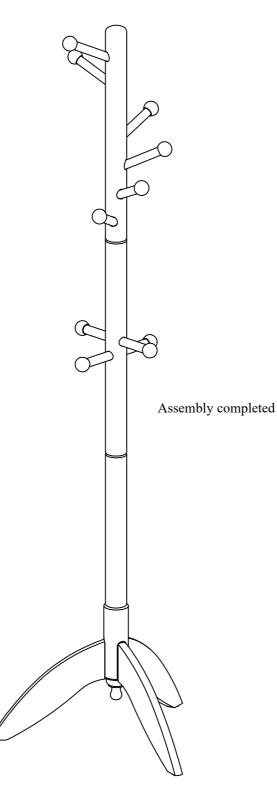


ASSEMBLY INSTRUCTION

COAT RACK

ITEM NO : 4639

Thank you for purchasing this quality product. Be sure to check all packing material carefully for small parts that may have come loose inside the carton during shipment





It is recommended to install protective pads under all legs and supports to avoid damage or scratches when placing finiture on a wood floor or other hard surface, and to limit indentation and prevent discoloration if placing on carpet.